Do not scale from this drawing.
All information shown is to be checked on site
for accuracy and fit. Any discrepancies or omissions
to be reported to Arcady Architects immediately.

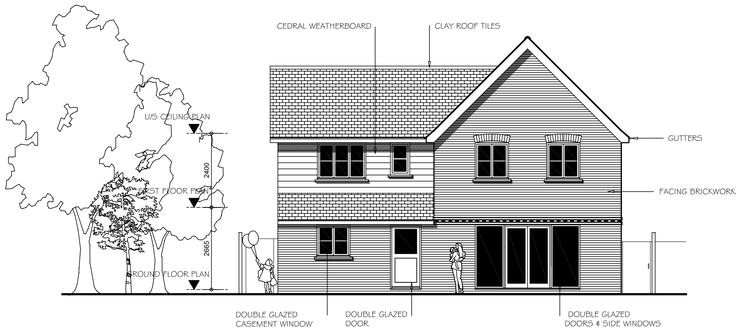

NORTH ELEVATION

EAST ELEVATION

KEY

THIS LINE SHOULD MEASURE 5 Metres

fd = FLOOR DRAIN

= WHEELCHAIR TURNING CIRCLE

= ENTRANCE LEVEL BED SPACE

= 1100(L)X700(W)mm CLEAR ZONE ALONGSIDE THE BATH

= WHEELCHAIR THROUGH THE "FLOOR" LIFT PROPOSED LOCATION

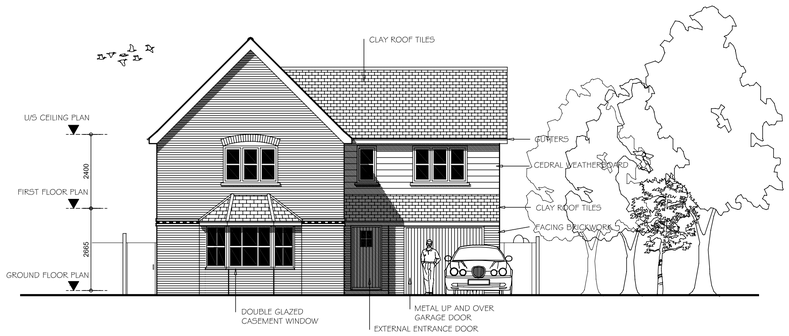

SOUTH ELEVATION

WEST ELEVATION

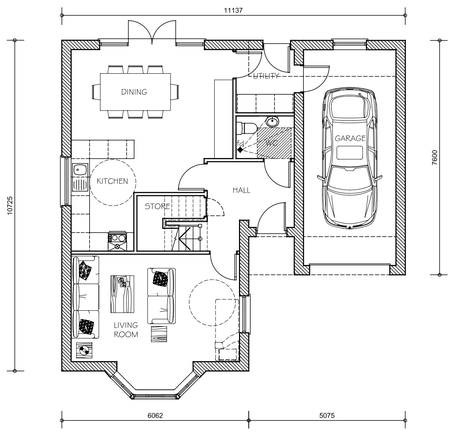

GROUND FLOOR PLAN

PLOT 7

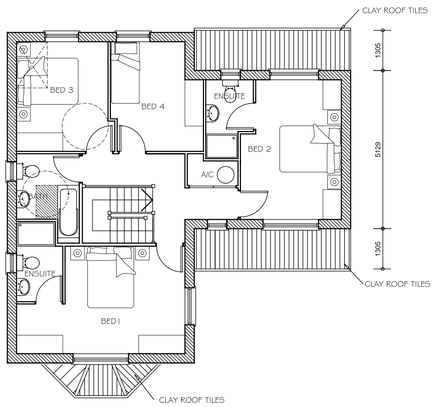

FIRST FLOOR PLAN

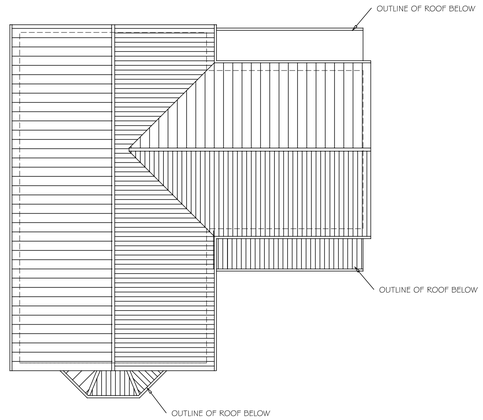

ROOF PLAN

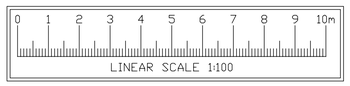

REVISION:	DATE:	DRAWN:
B. Amended to client comments	23.09.10	JB
A. Amended to client comments	16.09.10	JB

PROJECT:
PLOT 7
BROADFIELD VILLAS

TITLE:
PROPOSED FLOOR PLAN
AND ELEVATIONS

SCALE:	DATE:	DRAWN:	CHKD:
1:100@A1	08/10	JB	BW

No.	REV.
10/04/10	B.

The Old Bakery, The Street,
Purleigh, Chelmsford, Essex, CM3 6QL
Tel: 01621 828266 Fax: 01621 828890

ARCADY ARCHITECTS